IDAHO STATE LEGISLATURE



CHILD SEXUAL ABUSE STATISTICS 27th Annual Report I.C. § 67-1405 JULY 1, 2014 – JUNE 30, 2015

Joint Submission by
The Office of the Governor
C. L. "Butch" Otter
and
The Office of the Attorney General
Lawrence G. Wasden
January 2016



C. L. "BUTCH" OTTER

Governor STATE OF IDAHO

LAWRENCE G. WASDEN

Attorney General STATE OF IDAHO

To: The Idaho Legislature and the Citizens of Idaho

Re: The Prosecution of Child Sexual Abuse

With this letter, we submit the annual report for Fiscal Year 2015 on the prosecution of child sexual abuse in Idaho. It is gratifying to note that the total number of such incidents reported has decreased from our Fiscal Year 2014 report. That being said, the number of instances of sexual abuse of children reported for Fiscal Year 2015 (other than that reported in Fiscal Year 2014) is still greater than all previous years over the past ten. In other words, the problem of sexual abuse of children remains serious, and the danger to the children of Idaho is real and present.

Idaho's dedicated law enforcement officers and prosecutors stand on the front lines in the battle against the evil of child sexual abuse. We must provide them with the resources and support they need to succeed in this fight. However, we also must be mindful of our shared obligation – whether public servants or private citizens – to protect our children. Public resources can be augmented by the private efforts of schools, churches, civic organizations, parents, family members and ordinary citizens. The responsibility to protect our state's children does not extend only to one profession or category of persons. All of us share in this responsibility.

We hope that this report will continue to serve as a resource in the ongoing efforts to protect our children from sexual abuse.

Sincerely,

C. L. "BUTCH" OTTER

Governor State of Idaho

LAWRENCE G. WASDEN

Attorney General State of Idaho

ACKNOWLEDGEMENTS

THIS TWENTY-SEVENTH ANNUAL REPORT WAS PREPARED IN ACCORDANCE WITH I.C. § 67-1405. WITH THE ASSISTANCE OF THE COUNTY PROSECUTING ATTORNEYS THROUGHOUT THE STATE, THE SUPREME COURT'S ISTARS STAFF, THE DEPARTMENT OF HEALTH AND WELFARE AND THE COMMISSION OF PARDONS AND PAROLE, THE OFFICE OF THE ATTORNEY GENERAL HAS COMPILED CHILD SEXUAL ABUSE STATEWIDE CASE DATA FOR FISCAL YEAR 2015 AS REFLECTED IN THIS REPORT.

REPORT TO THE IDAHO LEGISLATURE FY15 CHILD SEXUAL ABUSE STATISTICS

TABLE OF CONTENTS

		<u>Pag</u>	E	
REPORT SUM	/MARY	1		
HISTORICAL (Overv	IEW OF ANNUAL REPORT		
DATA COLLECTION PROCESS				
FY15 CHILD	SEXUA	L ABUSE REPORT4		
1.	REPO	DRTED INCIDENTS – I.C. § 67-1405(1)		
II.	Case	ES FILED – I.C. § 67-1405(2)		
	A.	ADULT OFFENDERS		
	B.	JUVENILE OFFENDERS		
III.	DISP	OSITION INFORMATION – I.C. § 67-1405(3)		
	A.	ADULT OFFENDERS		
	B.	JUVENILE OFFENDERS		
IV.	Disc	HARGED OFFENDERS – I.C. § 67-1405(4)		
V.	STAT	TEWIDE CASE COMPARISON		

REPORT TO THE IDAHO LEGISLATURE I.C. § 67-1405 FY15 CHILD SEXUAL ABUSE STATISTICS

REPORT SUMMARY

I.C. § 67-1405(1)
Reported
Incidents:

IN FY14-FY15, 518 INCIDENTS OF CHILD SEXUAL ABUSE WERE REPORTED TO THE DEPARTMENT OF HEALTH AND WELFARE, DIVISION OF FAMILY AND COMMUNITY SERVICES. I.C. § 67-1405(1).

I.C. § 67-1405(2) Cases Filed:

A TOTAL OF 502 CHILD SEXUAL ABUSE CASES WERE FILED (369 ADULT CASES, 133 JUVENILE PETITIONS) IN IDAHO DISTRICT AND JUVENILE COURTS IN FY15. THIS REPRESENTS AN INCREASE OF 13 CASES FILED SINCE FY14.

I.C. § 67-1405(3) Disposition:

CONVICTIONS WERE REPORTED IN CASES THAT INCLUDED: 52 ADULT OFFENDERS RECEIVING PRISON, AND 16 JUVENILE OFFENDERS COMMITTED TO THE CUSTODY OF IDJC; THERE WERE 50 ADULTS AND 55 JUVENILES PLACED ON PROBATION; AND 57 ADULTS WERE GIVEN RETAINED JURISDICTION.

I.C. § 67-1405(4) Discharged Offenders:

THE COMMISSION OF PARDONS AND PAROLE GRANTED PAROLE TO 21 INMATES AND DISCHARGED AN ADDITIONAL 183 INMATES WHO HAD SERVED THEIR ENTIRE SENTENCES DURING THE 2015 FISCAL YEAR FOR COMMITTING CHILD SEXUAL ABUSE CRIMES.

HISTORICAL OVERVIEW OF ANNUAL REPORT

WITH THE PASSAGE OF HOUSE BILL 362 IN 1989 (ADDING SECTION 67-1405 TO THE IDAHO CODE), THE DUTIES OF THE ATTORNEY GENERAL WERE EXPANDED TO INCLUDE PREPARATION OF AN ANNUAL STATISTICAL REPORT REGARDING CHILD SEXUAL ABUSE IN IDAHO. THE ANNUAL REPORTS PRESENTED TO THE IDAHO LEGISLATURE SINCE 1990 ARE AVAILABLE AT www.ag.idaho.gov/officepublications/sexualabusereports.html.

THE COLLECTION OF DATA AND PREPARATION OF THIS REPORT FOR FY15 IS THE RESULT OF THE ATTORNEY GENERAL'S STAFF EFFORTS TO PREPARE A REPORT THAT COMPLIES WITH THE STATUTORY DIRECTIVES OF I.C. § 67-1405. THIS REPORT IS JOINTLY SUBMITTED BY GOVERNOR C. L. "BUTCH" OTTER AND ATTORNEY GENERAL LAWRENCE G. WASDEN.

DATA COLLECTION PROCESS

THIS REPORT INCLUDES DATA ON "INCIDENTS" OF CHILD SEXUAL ABUSE REPORTED TO THE DEPARTMENT OF HEALTH AND WELFARE IN FY15 (JULY 1, 2014 TO JUNE 30, 2015), THE ADULT AND JUVENILE CHILD SEXUAL ABUSE CASES FILED BY COUNTY PROSECUTORS IN FY15, THE DISPOSITIONS OF THE CHILD SEXUAL ABUSE CASES DURING THAT PERIOD, AND INFORMATION CONCERNING THE DISCHARGE OF INMATES IN 2015 WHO WERE CONVICTED OF CHILD SEXUAL ABUSE CRIMES. THE PROCESS OF GATHERING INFORMATION INCLUDED IN THIS REPORT WAS INITIATED AT THE CLOSE OF THE FISCAL YEAR IN JULY 2015.

In Keeping with the Intent of I.C. § 67-1405, the Office of the Attorney General Collected data through systems and processes presently utilized by the Contributing Governmental entities. For example, information concerning the Reporting of Child Sexual abuse incidents was gathered from "Facts, Figures, Trends 2014-2015: A report prepared by the Idaho Department of Health and Welfare." FY15 case and disposition information was initially obtained through the Supreme Court's ISTARS statewide case management database and then presented to each county prosecutor's office for review and verification. Discharge and parole release data was collected from existing Commission of Pardons and Parole data for Fiscal Year 2015.

IN THIS REPORT, THE OFFICE OF THE ATTORNEY GENERAL HAS ENDEAVORED TO COLLECT AND INCLUDE CHILD SEXUAL ABUSE DATA PERTAINING TO: (1) INCIDENTS; (2) CASES; (3) DISPOSITIONS; AND (4) DISCHARGED INMATES AS REQUIRED BY I.C. § 67-1405. THIS REPORT INCLUDES CASES INVOLVING THE FOLLOWING STATUTORY SEXUAL OFFENSES INVOLVING CHILDREN:

INJURY TO CHILDREN (I.C. § 18-1501);

SEXUAL ABUSE OF A CHILD UNDER THE AGE OF SIXTEEN YEARS (I.C. § 18-1506);

RITUALIZED ABUSE OF A CHILD (I.C. § 18-1506A);

SEXUAL EXPLOITATION OF A CHILD (I.C. § 18-1507);

Possession of Sexually Exploitative Materials (I.C. § 18-1507A);

LEWD CONDUCT WITH A MINOR CHILD UNDER SIXTEEN (I.C. § 18-1508);

SEXUAL BATTERY OF A MINOR CHILD SIXTEEN OR SEVENTEEN YEARS OF AGE (I.C. § 18-1508A);

ENTICING OF CHILDREN (I.C. § 18-1509); AND

ENTICING OF CHILDREN OVER THE INTERNET (I.C. §18-1509A).

CONSISTENT WITH THE STATUTORY MANDATE, THIS REPORT INCLUDES ONLY INFORMATION AVAILABLE THROUGH EXISTING SYSTEMS AND RESOURCES RELATING TO REPORTED INCIDENTS, CASES FILED, DISPOSITIONS, AND OFFENDERS DISCHARGED IN CHILD SEXUAL ABUSE CASES INVOLVING THE ABOVE STATUTORY SECTIONS.

I. REPORTED INCIDENTS

I.C. § 67-1405(1)

I.C. § 67-1405(1) PROVIDES:

THE DEPARTMENT OF HEALTH AND WELFARE, EACH CITY POLICE DEPARTMENT, EACH COUNTY SHERIFF AND THE IDAHO STATE POLICE SHALL SUBMIT TO THE OFFICE OF THE ATTORNEY GENERAL A REPORT OF EACH CHILD SEXUAL ABUSE INCIDENT REPORTED TO EACH AGENCY OF STATE OR LOCAL GOVERNMENT. THE REPORT SHALL CONTAIN SUCH INFORMATION AS SPECIFIED BY THE ATTORNEY GENERAL. IT SHALL BE THE DUTY OF THE ATTORNEY GENERAL TO THE GREATEST EXTENT POSSIBLE TO USE AND DEVELOP THE INFORMATION REQUIRED IN THIS SECTION ON FORMS CURRENTLY IN USE BY EACH GOVERNMENTAL ENTITY, THUS AVOIDING UNNECESSARY PAPERWORK.

In this report, the Office of the Attorney General has included the child sexual abuse incident data reported by the Department of Health and Welfare¹ for FY05-FY15, which is summarized as follows:

FISCAL YEAR	INCIDENTS
FY15	518
FY14	611
FY13	443
FY12	427
FY11	343
FY10	385
FY09	385
FY08	415
FY07	452
FY06	475
FY05	458

THE STATISTICS MAINTAINED BY THE DEPARTMENT OF HEALTH AND WELFARE INCLUDE THOSE REPORTS OF CHILD SEXUAL ABUSE WHICH REQUIRED THE DEPARTMENT'S INVOLVEMENT. THESE STATISTICS DO NOT INCLUDE INCIDENTS OF CHILD SEXUAL ABUSE WHICH MAY HAVE BEEN REPORTED TO LAW ENFORCEMENT BUT DID NOT INVOLVE THE SERVICES OF THE DEPARTMENT OF HEALTH AND WELFARE.²

-

¹ See "Facts, Figures, Trends 2014-2015: A report prepared by the Idaho Department of Health and Welfare."

² The Attorney General recognizes that some "incidents" of child sexual abuse may be reported to local law enforcement entities but not reported to or investigated by the Department of Health and Welfare; however, there are no systems presently in place to identify such reports or to account for duplicate reporting of the same incident. Therefore, incident information included in this report is limited to those incidents of child sexual abuse reported to and investigated by the Department of Health and Welfare.

II. CASES FILED I.C. § 67-1405(2)

I.C. § 67-1405(2) PROVIDES:

IT SHALL BE THE DUTY OF EACH COUNTY PROSECUTING ATTORNEY TO SUBMIT TO THE OFFICE OF THE ATTORNEY GENERAL A REPORT OF EACH CHILD SEXUAL ABUSE CASE HANDLED BY THE PROSECUTING ATTORNEY. THE REPORT REQUIRED PURSUANT TO THIS SECTION SHALL BE DESIGNED BY THE ATTORNEY GENERAL TO MINIMIZE THE PAPERWORK IMPACT ON EACH COUNTY PROSECUTOR.

A. SUMMARY OF ADULT CASES FILED

(JULY 1, 2014 – JUNE 30, 2015)

ADULT OFFENDERS: CASES AND CHARGES FILED

Information on the adult cases filed in FY15 is included in **Charts A1 and A2.** A total of 369 adult cases were filed in district court during the twelve-month period from July 1, 2014 to June 30, 2015.

CHART A1 SHOWS THE BREAKDOWN, BY IDAHO CODE SECTION, OF THE MOST FREQUENT CHARGES FILED AGAINST ADULT OFFENDERS FROM AMONG THE 369 CHILD SEXUAL ABUSE CASES REPORTED.

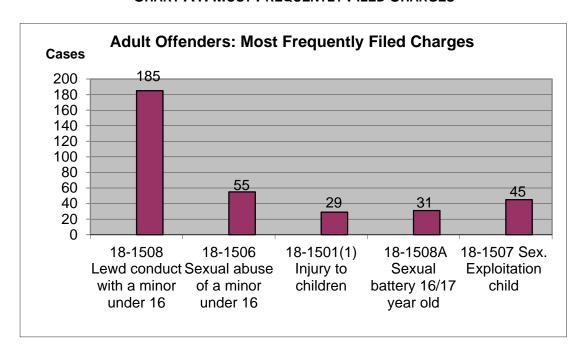


CHART A1: MOST FREQUENTLY FILED CHARGES

LEWD CONDUCT WITH A MINOR CHILD UNDER SIXTEEN (I.C. § 18-1508) CHARGES CONTINUE TO BE THE CHARGE MOST FREQUENTLY FILED, REPRESENTING 50% OF THE CHARGES FILED IN THE 369 ADULT CASES.

CHART A2 REFLECTS THE NUMBER OF CHILD SEXUAL ABUSE CASES FILED AGAINST ADULT OFFENDERS IN EACH OF THE STATE'S SEVEN JUDICIAL DISTRICTS DURING FY15.

Adult Offenders: Cases Filed by Judicial District Cases 120 102 95 100 80 60 47 49 42 40 20 20 0 First Second Third Fourth Fifth Sixth Seventh

CHART A2: CASES FILED BY JUDICIAL DISTRICT

THE THIRD AND FOURTH JUDICIAL DISTRICTS OF IDAHO REPORTED FILING THE HIGHEST NUMBER OF CASES, REPRESENTING 53% OF THE TOTAL CHILD SEXUAL ABUSE ADULT OFFENDER CASES FILED IN FY15.

B. SUMMARY OF JUVENILE PETITIONS FILED

(JULY 1, 2014 – JUNE 30, 2015)

A SUMMARY OF THE JUVENILE PETITIONS INVOLVING CHILD SEXUAL ABUSE FOLLOWS IN **CHART J1**. A TOTAL OF 133 JUVENILE PETITIONS INVOLVING CHILD SEXUAL ABUSE WERE FILED DURING THE TWELVE-MONTH PERIOD FROM JULY 1, 2014 TO JUNE 30, 2015.

JUVENILE OFFENDERS: PETITIONS FILED

ALL BUT FOURTEEN OF THE 133 JUVENILE PETITIONS REPORTED IN FY15 CHARGED LEWD CONDUCT WITH A MINOR CHILD UNDER SIXTEEN (I.C. §18-1508). THUS, LEWD CONDUCT WITH A MINOR CHILD UNDER SIXTEEN (I.C. §18-1508) IS CLEARLY THE PREDOMINANT CHARGE IN CHILD SEXUAL ABUSE CASES WHERE THE OFFENDER IS A JUVENILE.

CHART J1 SHOWS JUVENILE PETITION DATA IN SEXUAL ABUSE CASES BY JUDICIAL DISTRICT ACROSS THE STATE OF IDAHO IN FY15.

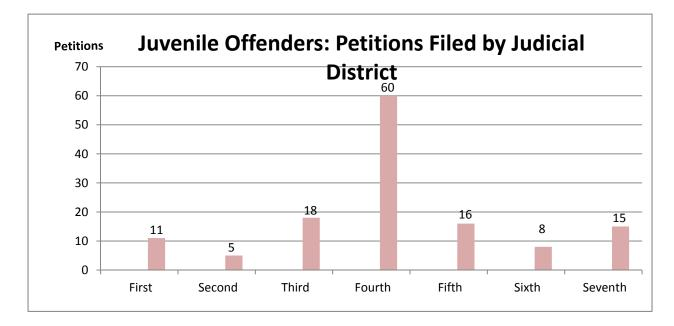


CHART J1: PETITIONS FILED BY JUDICIAL DISTRICT

THE FOURTH JUDICIAL DISTRICT OF IDAHO REPORTED HANDLING THE HIGHEST NUMBER OF PETITIONS, REPRESENTING 45% OF THE TOTAL CHILD SEXUAL ABUSE JUVENILE OFFENDER PETITIONS FILED IN FY15.

DISPOSITION INFORMATION

I.C. § 67-1405(3)

I.C. § 67-1405(3) PROVIDES:

THE ADMINISTRATIVE OFFICE OF THE COURTS SHALL SUBMIT TO THE OFFICE OF THE ATTORNEY GENERAL A REPORT SHOWING THE DISPOSITION OF EACH CHILD SEXUAL ABUSE CASE HANDLED BY EACH OF THE DISTRICT COURTS THROUGHOUT THE STATE. THIS REPORTING REQUIREMENT MAY BE SATISFIED BY SUBMISSION OF A COPY OF A JUDGMENT MADE AND ENTERED IN EACH CASE.

A. SUMMARY OF DISPOSITIONS FOR ADULT CASES FILED IN FY15

ADULT OFFENDERS: DISPOSITION INFORMATION

CHART A3 SHOWS THAT IN FY15, CONVICTIONS WERE OBTAINED IN 159 CHILD SEXUAL ABUSE CASES WHERE THE OFFENDER WAS AN ADULT; DISMISSALS WERE ENTERED IN 42 CASES AND 168 CASES REMAIN PENDING.

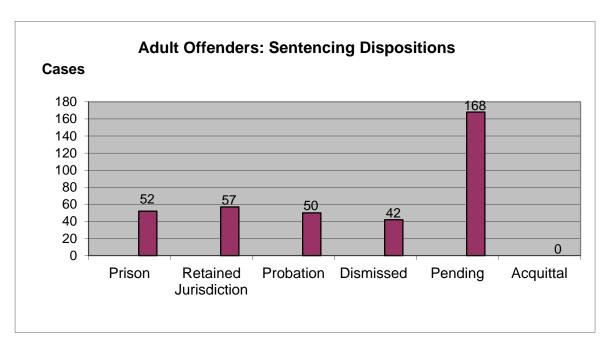


CHART A3: SENTENCING DISPOSITIONS

CHART A3 ALSO SHOWS THAT OF THOSE CONVICTED IN FY15, 52 ADULTS (33%) WERE SENTENCED TO PRISON; 57 ADULTS (36%) WERE GIVEN RETAINED JURISDICTION; AND 50 ADULTS (31%) WERE PLACED ON PROBATION.

B. SUMMARY OF DISPOSITION INFORMATION FOR JUVENILE OFFENDERS

JUVENILE OFFENDERS: DISPOSITION INFORMATION

CHART J2 SHOWS THAT OF THE 71 JUVENILES DISPOSITIONED IN FY15 IN CHILD SEXUAL ABUSE CASES, PROBATION WAS GRANTED IN 55 CASES (77%), AND 16 JUVENILES (23%) WERE COMMITTED TO THE CUSTODY OF THE IDAHO DEPARTMENT OF JUVENILE CORRECTIONS.

Juvenile Offenders:Disposition Information Petitions 60 55 49 50 40 30 16 20 13 10 0 Commitment Probation Pending Dismissed

CHART J2: DISPOSITION INFORMATION

IV. **DISCHARGED OFFENDERS** I.C. § 67-1405(4)

I.C. § 67-1405(4) PROVIDES:

THE COMMISSION ON PARDONS AND PAROLE SHALL SUBMIT TO THE OFFICE OF THE ATTORNEY GENERAL A REPORT SHOWING THE RELEASE OR DISCHARGE OF ANY INDIVIDUAL CONVICTED OF A CRIME INVOLVING CHILD SEXUAL ABUSE. SUCH REPORT SHALL BE DESIGNED TO MINIMIZE THE PAPERWORK IMPACT UPON THE COMMISSION.

THE COMMISSION OF PARDONS AND PAROLE REPORTED THAT DURING THE 2015 FISCAL YEAR, IT GRANTED PAROLE TO 21 INMATES AND DISCHARGED AN ADDITIONAL 183 INMATES WHO HAD COMPLETED THEIR SENTENCES. THESE INMATES WERE OFFENDERS SERVING SENTENCES FOR COMMITTING CHILD SEXUAL ABUSE CRIMES.

V. STATEWIDE CASE COMPARISON

THE TOTAL NUMBER OF CHILD SEXUAL ABUSE CASES FILED IN FY15 WAS 502 (369 ADULT CASES AND 133 JUVENILE PETITIONS). FOR THE PAST TEN FISCAL YEARS, THE TOTAL NUMBER OF CHILD SEXUAL ABUSE CASES FILED EACH YEAR WAS AS FOLLOWS:

TEN-YEAR SUMMARY OF CHILD SEXUAL ABUSE CASES FILED

FISCAL	Total
<u>Year</u>	CASES
2015	502
2014	489
2013	419
2012	495
2011	502
2010	514
2009	669
2008	539
2007	430
2006	324
2005	422

THE TOTAL NUMBER OF CHILD SEXUAL ABUSE CASES FILED FOR EACH COUNTY IN IDAHO BY TYPE OF OFFENDER (ADULT OR JUVENILE) FOLLOWS IN **TABLE 1: FY15 CASE FILINGS BY COUNTY**. EIGHT (8) COUNTIES (ADAMS, BENEWAH, CAMAS, CLARK, CUSTER, IDAHO, LEWIS AND TETON), REPORTED FILING NO CHILD SEXUAL ABUSE CASES IN FY15 UNDER THE STATUTES TRACKED AND, AS SUCH, THEIR RATES ARE REPORTED AS ZERO.

TABLE 1: FY15 CASE FILINGS BY COUNTY

COUNTY	POPULATION	FISCAL YEAR 2015		
COUNTY	2014 CENSUS	ADULT	JUVENILE	TOTAL
Ada	426,236	91	56	147
Adams	3,861	0	0	0
Bannock	83,347	7	3	10
Bear Lake	5,957	0	3	3
Benewah	9,118	0	0	0
Bingham	45,269	4	3	7
Blaine	21,482	1	1	2
Boise	6,824	0	1	1
Bonner	41,585	16	1	17
Bonneville	108,623	27	8	35
Boundary	10,979	2	0	2
Butte	2,622	3	0	3
Camas	1,039	0	0	0
Canyon	203,143	80	14	94
Caribou	6,837	5	0	5
Cassia	23,540	8	3	11
Clark	867	0	0	0
Clearwater	8,562	2	2	4
Custer	4,140	0	0	0
Elmore	26,094	10	3	13
Franklin	13,021	5	2	7
Fremont	12,867	5	1	6
Gem	16,866	6	1	7
Gooding	15,064	7	2	9
Idaho	16,215	0	0	0
Jefferson	27,021	2	1	3
Jerome *	22,818	0	0	0
Kootenai	147,326	27	9	36
Latah	38,411	3	2	5
Lemhi	7,726	1	0	1
Lewis	3,838	0	0	0
Lincoln	5,316	4	1	5
Madison	38,038	7	2	9
Minidoka	20,323	8	3	11
Nez Perce	40,007	9	1	10
Oneida	4,184	2	0	2
Owyhee	11,353	8	3	11
Payette *	22,836	0	0	0
Power	7,617	1	0	1
Shoshone	12,390	2	1	3
Teton	10,341	0	0	0
Twin Falls	80,914	14	6	20
Valley	9,826	1	0	1
Washington	10,021	1	0	1
Totals	1,634,464	369	133	502

^{*}INFORMATION WAS NOT RECEIVED FROM PAYETTE AND JEROME COUNTIES.

FY15 CASES FOR CHILD SEXUAL ABUSE PROSECUTIONS IN THE TEN MOST POPULATED COUNTIES ARE SET FORTH IN **TABLE 2**.

TABLE 2

FY15 CASES IN TEN MOST POPULATED COUNTIES

COUNTY	POPULATION	ADULT CASES	JUVENILE CASES	TOTAL CASES
ADA	426,236	91	56	147
CANYON	203,143	80	14	94
KOOTENAI	147,326	27	9	36
BONNEVILLE	108,623	27	8	35
BANNOCK	83,347	7	3	10
TWIN FALLS	80,914	14	6	20
BINGHAM	45,269	4	3	7
BONNER	41,585	16	1	17
Nez Perce	40,007	9	1	10
LATAH	38,411	3	2	5

FY15 CASES FOR CHILD SEXUAL ABUSE PROSECUTIONS IN THE TEN LEAST POPULATED COUNTIES ARE SET FORTH IN TABLE 3.

TABLE 3

FY15 Cases in Ten Least Populated Counties

COUNTY	POPULATION	ADULT CASES	JUVENILE CASES	TOTAL CASES
CLARK	867	0	0	0
CAMAS	1,039	0	0	0
BUTTE	2,622	3	0	3
Lewis	3,838	0	0	0
ADAMS	3,861	0	0	0
CUSTER	4,140	0	0	0
ONEIDA	4,184	2	0	2
LINCOLN	5,316	4	1	5
BEAR LAKE	5,957	0	3	3
Boise	6,824	0	1	1

FY15 DISCHARGES OF ADULT CHILD SEXUAL ABUSE OFFENDERS BY COUNTY AND TYPE OF DISCHARGE ARE SET FORTH IN **TABLE 4.**

TABLE 4
FY15 DISCHARGES OF ADULT CHILD SEXUAL ABUSE OFFENDERS

IDAHO STATUE RELATED TO SEX CRIMES				
IDOC IDAHO COUNTY	DISCHARGE TYPE	TOTAL		
ADA	DISCHARGE	25		
ADA	PAROLE	3		
ADAMS	DISCHARGE	1		
BANNOCK	DISCHARGE	15		
BENEWAH	DISCHARGE	2		
BENEWAH	PAROLE	1		
BLAINE	DISCHARGE	3		
BOISE	DISCHARGE	1		
BONNER	DISCHARGE	3		
BONNEVILLE	DISCHARGE	12		
BONNEVILLE	PAROLE	2		
BOUNDARY	DISCHARGE	1		
CAMAS	DISCHARGE	1		
CANYON	DISCHARGE	23		
CANYON	PAROLE	3		
CARIBOU	DISCHARGE	1		
CASSIA	DISCHARGE	3		
CASSIA	PAROLE	3		
CLEARWATER	DISCHARGE	1		
FRANKLIN	DISCHARGE	2		
FREMONT	DISCHARGE	2		
GEM	DISCHARGE	3		
GOODING	DISCHARGE	6		
IDAHO	DISCHARGE	2		
JEFFERSON	DISCHARGE	3		
JEROME	DISCHARGE	7		
KOOTENAI	DISCHARGE	23		
KOOTENAI	PAROLE	4		
LATAH	DISCHARGE	2		
LEWIS	DISCHARGE	1		
LINCOLN	DISCHARGE	1		
MADISON	PAROLE	1		
MINIDOKA	DISCHARGE	3		
NEZ PERCE	DISCHARGE	3		
ONEIDA	DISCHARGE	1		
PAYETTE	DISCHARGE	1		
PAYETTE	PAROLE	1		
POWER	DISCHARGE	2		
POWER	PAROLE	1		
SHOSHONE	PAROLE	1		
TWIN FALLS	DISCHARGE	12		
TWIN FALLS	PAROLE	1		
VALLEY	DISCHARGE	2		
WASHINGTON	DISCHARGE	1		
INTERSTATE PAROLE	DISCHARGE	8		
INTERSTATE PROBATION	DISCHARGE	6		
	-			
TOTAL DISCHARGED	183			
TOTAL PAROLED	21	GRAND TOTAL 204		