IDAHO STATE LEGISLATURE



CHILD SEXUAL ABUSE STATISTICS 32nd Annual Report I.C. § 67-1405 JULY 1, 2019 – JUNE 30, 2020

> Joint Submission by The Office of the Governor Brad Little and The Office of the Attorney General Lawrence G. Wasden January 2021



BRAD LITTLE Governor STATE OF IDAHO

LAWRENCE G. WASDEN Attorney General STATE OF IDAHO

To: The Idaho Legislature and the Citizens of Idaho

Re: The Prosecution of Child Sexual Abuse

With this letter, we submit the annual report for Fiscal Year 2020 on the prosecution of child sexual abuse in Idaho.

During FY2020, the total number of reported incidents of child sexual abuse in Idaho increased by 17-percent, with an additional 115 incidents reported compared to FY2019. This increase is slightly less than the 22-percent increase we reported for FY2019. Additionally, the total number of child sexual abuse cases filed in Idaho in FY2020 was 973, an increase of 277 cases compared to FY2019. That was the highest number of cases filed since this report was first completed in FY1990.

We do not know whether these high numbers can be attributed to Idaho's growing population, whether societal factors are somehow contributing to more sexual abuse of children, or whether there are other factors of which we are not aware.

We must continue to dedicate ourselves and our resources to combating this problem. Our efforts must start in the home, but they must also include the extended family, churches, schools, community associations and law enforcement. As to the latter, we must work together to provide tools necessary for our law enforcement officers and prosecutors who are on the front lines of the battle against child sexual abuse. Idaho's children deserve no less.

Sincerely,

BRAD LITTLE Governor State of Idaho

LAWRENCE G. WASDEN Attorney General State of Idaho

ACKNOWLEDGEMENTS

THIS THIRTY-SECOND ANNUAL REPORT WAS PREPARED IN ACCORDANCE WITH I.C. § 67-1405. WITH THE ASSISTANCE OF THE COUNTY PROSECUTING ATTORNEYS THROUGHOUT THE STATE, THE SUPREME COURT'S STAFF, THE DEPARTMENT OF HEALTH AND WELFARE, AND THE COMMISSION OF PARDONS AND PAROLE, THE OFFICE OF THE ATTORNEY GENERAL HAS COMPILED CHILD SEXUAL ABUSE STATEWIDE CASE DATA FOR FISCAL YEAR 2020 AS REFLECTED IN THIS REPORT.

REPORT TO THE IDAHO LEGISLATURE FY20 CHILD SEXUAL ABUSE STATISTICS

TABLE OF CONTENTS

REPORT SUM	MARY	<u>Page</u> 1
HISTORICAL C	VERVIE	W OF ANNUAL REPORT
DATA COLLEC	TION P	ROCESS
FY20 CHILD S	Sexual	Abuse Report
I.	REPOR	RTED INCIDENTS – I.C. § 67-1405(1)
١١.	CASES	5 FILED – I.C. § 67-1405(2)
	A.	ADULT OFFENDERS
	В.	JUVENILE OFFENDERS
III.	DISPO	SITION INFORMATION – I.C. § 67-1405(3)
	A.	ADULT OFFENDERS
	В.	JUVENILE OFFENDERS
IV.	DISCH	arged Offenders – I.C. § 67-1405(4) 10
V.	State	WIDE CASE COMPARISON 11 TABLE 1 TABLE 2 TABLE 3 TABLE 4

REPORT TO THE IDAHO LEGISLATURE I.C. § 67-1405 FY20 CHILD SEXUAL ABUSE STATISTICS

REPORT SUMMARY

I.C. § 67-1405(1) Reported Incidents:	IN FY19-FY20, 775 INCIDENTS OF CHILD SEXUAL ABUSE WERE REPORTED TO THE DEPARTMENT OF HEALTH AND WELFARE, DIVISION OF FAMILY AND COMMUNITY SERVICES. I.C. § 67-1405(1). THIS REPRESENTS AN INCREASE OF 115 MORE INCIDENTS REPORTED SINCE FY19.
I.C. § 67-1405(2) Cases Filed:	A TOTAL OF 973 CHILD SEXUAL ABUSE CASES WERE FILED (784 ADULT CASES, 189 JUVENILE PETITIONS) IN IDAHO DISTRICT AND JUVENILE COURTS IN FY20. THIS REPRESENTS AN INCREASE OF 277 MORE CASES FILED SINCE FY19.
I.C. § 67-1405(3) Disposition:	Convictions were reported in child sexual abuse cases that included: 93 adult offenders receiving prison, and 10 juvenile offenders committed to the custody of IDJC; there were 51 adults and 82 juveniles placed on probation; and 39 adults were given retained jurisdiction. There were 403 adult and 62 juvenile cases pending at the end of FY20.
I.C. § 67-1405(4) Discharged Offenders:	THE COMMISSION OF PARDONS AND PAROLE GRANTED PAROLE TO 256 INMATES AND DISCHARGED AN ADDITIONAL 293 INMATES WHO HAD SERVED THEIR ENTIRE SENTENCES DURING THE 2019-2020 FISCAL YEAR FOR COMMITTING CHILD SEXUAL ABUSE CRIMES.

HISTORICAL OVERVIEW OF ANNUAL REPORT

WITH THE PASSAGE OF HOUSE BILL 362 IN 1989 (ADDING SECTION 67-1405 TO THE IDAHO CODE), THE DUTIES OF THE ATTORNEY GENERAL WERE EXPANDED TO INCLUDE PREPARATION OF AN ANNUAL STATISTICAL REPORT REGARDING CHILD SEXUAL ABUSE IN IDAHO. THE ANNUAL REPORTS PRESENTED TO THE IDAHO LEGISLATURE SINCE 1990 ARE AVAILABLE AT HTTPS://WWW.AG.IDAHO.GOV/OFFICE-RESOURCES/SEXUAL-CHILD-ABUSE-REPORTS/.

THE COLLECTION OF DATA AND PREPARATION OF THIS REPORT FOR FY20 IS THE RESULT OF THE ATTORNEY GENERAL'S STAFF EFFORTS TO PREPARE A REPORT THAT COMPLIES WITH THE STATUTORY DIRECTIVES OF I.C. § 67-1405. THIS REPORT IS JOINTLY SUBMITTED BY GOVERNOR BRAD LITTLE AND ATTORNEY GENERAL LAWRENCE WASDEN.

DATA COLLECTION PROCESS

THIS REPORT INCLUDES DATA ON "INCIDENTS" OF CHILD SEXUAL ABUSE REPORTED TO THE DEPARTMENT OF HEALTH AND WELFARE IN FY20 (JULY 1, 2019 TO JUNE 30, 2020), THE ADULT AND JUVENILE CHILD SEXUAL ABUSE CASES FILED BY COUNTY PROSECUTORS IN FY20, THE DISPOSITIONS OF THE CHILD SEXUAL ABUSE CASES DURING THAT PERIOD, AND INFORMATION CONCERNING THE DISCHARGE OF INMATES WHO WERE CONVICTED OF CHILD SEXUAL ABUSE CRIMES. THE PROCESS OF GATHERING INFORMATION INCLUDED IN THIS REPORT WAS INITIATED AT THE CLOSE OF THE FISCAL YEAR IN JULY 2019.

IN KEEPING WITH THE INTENT OF I.C. § 67-1405, THE OFFICE OF THE ATTORNEY GENERAL COLLECTED DATA THROUGH SYSTEMS AND PROCESSES PRESENTLY UTILIZED BY THE CONTRIBUTING GOVERNMENTAL ENTITIES. FOR EXAMPLE, INFORMATION CONCERNING THE REPORTING OF CHILD SEXUAL ABUSE INCIDENTS WAS GATHERED FROM "FACTS, FIGURES, TRENDS, 2019-2020: A REPORT PREPARED BY THE IDAHO DEPARTMENT OF HEALTH AND WELFARE." FY20 CASE AND DISPOSITION INFORMATION WAS INITIALLY OBTAINED THROUGH THE SUPREME COURT'S STATEWIDE CASE MANAGEMENT DATABASE AND THEN PRESENTED TO EACH COUNTY PROSECUTOR'S OFFICE FOR REVIEW AND VERIFICATION. DISCHARGE AND PAROLE RELEASE DATA WAS COLLECTED FROM EXISTING COMMISSION OF PARDONS AND PAROLE DATA FOR FISCAL YEAR 2020.

IN THIS REPORT, THE OFFICE OF THE ATTORNEY GENERAL HAS ENDEAVORED TO COLLECT AND INCLUDE CHILD SEXUAL ABUSE DATA PERTAINING TO: (1) INCIDENTS; (2) CASES; (3) DISPOSITIONS; AND (4) DISCHARGED INMATES AS REQUIRED BY I.C. § 67-1405. THIS REPORT INCLUDES CASES INVOLVING THE FOLLOWING STATUTORY SEXUAL OFFENSES INVOLVING CHILDREN:

INJURY TO CHILDREN (I.C. § 18-1501);

SEXUAL ABUSE OF A CHILD UNDER THE AGE OF SIXTEEN YEARS (I.C. § 18-1506);

RITUALIZED ABUSE OF A CHILD (I.C. § 18-1506A);

SEXUAL EXPLOITATION OF A CHILD (I.C. § 18-1507);

POSSESSION OF SEXUALLY EXPLOITATIVE MATERIALS (I.C. § 18-1507A);

LEWD CONDUCT WITH A MINOR CHILD UNDER SIXTEEN (I.C. § 18-1508);

SEXUAL BATTERY OF A MINOR CHILD SIXTEEN OR SEVENTEEN YEARS OF AGE

(I.C. § 18-1508A);

ENTICING OF CHILDREN (I.C. § 18-1509); AND

ENTICING OF CHILDREN OVER THE INTERNET (I.C. § 18-1509A).

CONSISTENT WITH THE STATUTORY MANDATE, THIS REPORT INCLUDES ONLY INFORMATION AVAILABLE THROUGH EXISTING SYSTEMS AND RESOURCES RELATING TO REPORTED INCIDENTS, CASES FILED, DISPOSITIONS, AND OFFENDERS DISCHARGED IN CHILD SEXUAL ABUSE CASES INVOLVING THE ABOVE STATUTORY SECTIONS. IDAHO CODE § 67-1405(1) PROVIDES:

THE DEPARTMENT OF HEALTH AND WELFARE, EACH CITY POLICE DEPARTMENT, EACH COUNTY SHERIFF AND THE IDAHO STATE POLICE SHALL SUBMIT TO THE OFFICE OF THE ATTORNEY GENERAL A REPORT OF EACH CHILD SEXUAL ABUSE INCIDENT REPORTED TO EACH AGENCY OF STATE OR LOCAL GOVERNMENT. THE REPORT SHALL CONTAIN SUCH INFORMATION AS SPECIFIED BY THE ATTORNEY GENERAL. IT SHALL BE THE DUTY OF THE ATTORNEY GENERAL TO THE GREATEST EXTENT POSSIBLE TO USE AND DEVELOP THE INFORMATION REQUIRED IN THIS SECTION ON FORMS CURRENTLY IN USE BY EACH GOVERNMENTAL ENTITY, THUS AVOIDING UNNECESSARY PAPERWORK.

IN THIS REPORT, THE OFFICE OF THE ATTORNEY GENERAL HAS INCLUDED THE CHILD SEXUAL ABUSE INCIDENT DATA REPORTED BY THE DEPARTMENT OF HEALTH AND WELFARE¹ FOR FY07-FY20, WHICH IS SUMMARIZED AS FOLLOWS:

FISCAL YEAR	INCIDENTS
FY20	775
FY19	660
FY18	539
FY17	545
FY16	431
FY15	518
FY14	611
FY13	443
FY12	427
FY11	343
FY10	385
FY09	385
FY08	415
FY07	452

THE STATISTICS MAINTAINED BY THE DEPARTMENT OF HEALTH AND WELFARE INCLUDE THOSE REPORTS OF CHILD SEXUAL ABUSE WHICH REQUIRED THE DEPARTMENT'S INVOLVEMENT. THESE STATISTICS DO NOT INCLUDE INCIDENTS OF CHILD SEXUAL ABUSE WHICH MAY HAVE BEEN REPORTED TO LAW ENFORCEMENT BUT DID NOT INVOLVE THE SERVICES OF THE DEPARTMENT OF HEALTH AND WELFARE.²

¹ See "Facts, Figures, Trends, 2019-2020: A report prepared by the Idaho Department of Health and Welfare."

² The Attorney General recognizes that some "incidents" of child sexual abuse may be reported to local law enforcement entities but not reported to or investigated by the Department of Health and Welfare; however, there are no systems presently in place to identify such reports or to account for duplicate reporting of the same incident. Therefore, incident information included in this report is limited to those incidents of child sexual abuse reported to and investigated by the Department of Health and Welfare.

II. CASES FILED I.C. § 67-1405(2)

IDAHO CODE § 67-1405(2) PROVIDES:

IT SHALL BE THE DUTY OF EACH COUNTY PROSECUTING ATTORNEY TO SUBMIT TO THE OFFICE OF THE ATTORNEY GENERAL A REPORT OF EACH CHILD SEXUAL ABUSE CASE HANDLED BY THE PROSECUTING ATTORNEY. THE REPORT REQUIRED PURSUANT TO THIS SECTION SHALL BE DESIGNED BY THE ATTORNEY GENERAL TO MINIMIZE THE PAPERWORK IMPACT ON EACH COUNTY PROSECUTOR.

A. SUMMARY OF ADULT CASES FILED (JULY 1, 2019 - JUNE 30, 2020)

ADULT OFFENDERS: CASES AND CHARGES FILED

INFORMATION ON THE ADULT CASES FILED IN FY20 IS INCLUDED IN **CHARTS A1 AND A2.** A TOTAL OF 784 ADULT CASES WERE FILED IN DISTRICT COURT DURING THE TWELVE-MONTH PERIOD FROM JULY 1, 2019 - JUNE 30, 2020.

CHART A1 SHOWS THE BREAKDOWN, BY IDAHO CODE SECTION, OF THE MOST FREQUENT CHARGES FILED AGAINST ADULT OFFENDERS FROM AMONG THE 784 CHILD SEXUAL ABUSE CASES FILED.

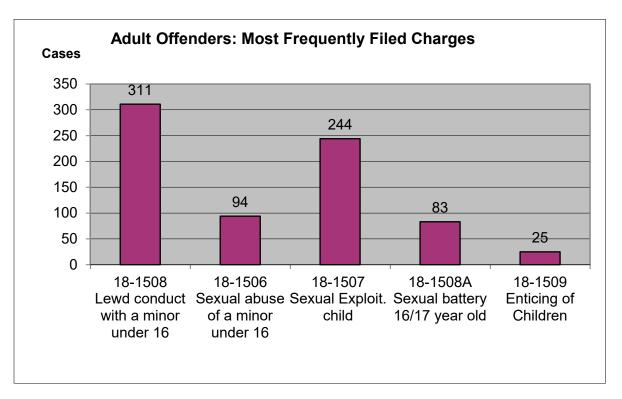


CHART A1: MOST FREQUENTLY FILED CHARGES

Lewd conduct with a minor child under sixteen (I.C. § 18-1508) continues to be the charge most frequently filed, representing 41% of the charges filed in the 784 adult cases.

CHART A2 REFLECTS THE NUMBER OF CHILD SEXUAL ABUSE CASES FILED AGAINST ADULT OFFENDERS IN EACH OF THE STATE'S SEVEN JUDICIAL DISTRICTS DURING FY20.

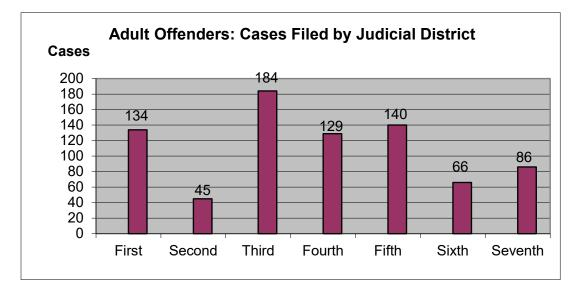


CHART A2: CASES FILED BY JUDICIAL DISTRICT

The Third and Fifth Judicial Districts of Idaho reported filing the highest number of cases, representing 40% of the total child sexual abuse adult offender cases filed in FY20.

B. SUMMARY OF JUVENILE PETITIONS FILED

(JULY 1, 2019 - JUNE 30, 2020)

A SUMMARY OF THE JUVENILE PETITIONS INVOLVING CHILD SEXUAL ABUSE FOLLOWS IN **CHART J1**. A TOTAL OF 189 JUVENILE PETITIONS INVOLVING CHILD SEXUAL ABUSE WERE FILED DURING THE TWELVE-MONTH PERIOD FROM JULY 1, 2019 - JUNE 30, 2020.

JUVENILE OFFENDERS: PETITIONS FILED

All but 32 of the 189 juvenile petitions reported in FY20 charged lewd conduct with a minor child under sixteen (I.C. \$18-1508). Thus, lewd conduct with a minor child under sixteen (I.C. \$18-1508) is clearly the predominant charge in child sexual abuse cases where the offender is a juvenile.

CHART J1 SHOWS JUVENILE PETITION DATA IN SEXUAL ABUSE CASES BY JUDICIAL DISTRICT ACROSS THE STATE OF IDAHO IN FY20.

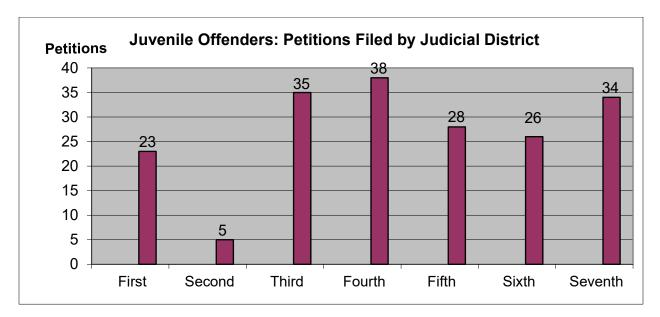


CHART J1: PETITIONS FILED BY JUDICIAL DISTRICT

THE FOURTH JUDICIAL DISTRICT OF IDAHO REPORTED HANDLING THE HIGHEST NUMBER OF PETITIONS, FOLLOWED BY THE THIRD JUDICIAL DISTRICT.

I.C. § 67-1405(3)

IDAHO CODE § 67-1405(3) PROVIDES:

THE ADMINISTRATIVE OFFICE OF THE COURTS SHALL SUBMIT TO THE OFFICE OF THE ATTORNEY GENERAL A REPORT SHOWING THE DISPOSITION OF EACH CHILD SEXUAL ABUSE CASE HANDLED BY EACH OF THE DISTRICT COURTS THROUGHOUT THE STATE. THIS REPORTING REQUIREMENT MAY BE SATISFIED BY SUBMISSION OF A COPY OF A JUDGMENT MADE AND ENTERED IN EACH CASE.

A. SUMMARY OF DISPOSITIONS FOR ADULT CASES FILED IN FY20

ADULT OFFENDERS: DISPOSITION INFORMATION

CHART A3 SHOWS THAT IN FY20, CONVICTIONS WERE OBTAINED IN 182 CHILD SEXUAL ABUSE CASES WHERE THE OFFENDER WAS AN ADULT; DISMISSALS WERE ENTERED IN 196 CASES AND 403 CASES REMAIN PENDING.

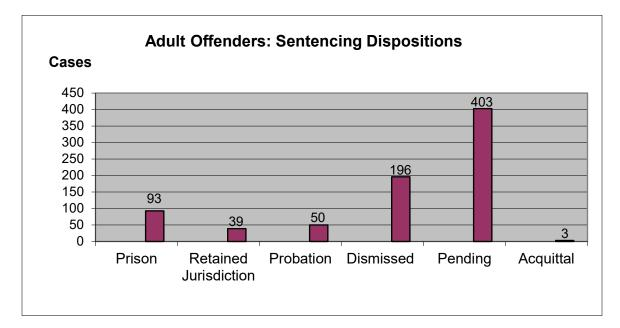


CHART A3: SENTENCING DISPOSITIONS

CHART A3 ALSO SHOWS THAT OF THOSE CONVICTED IN FY20, 93 ADULTS (51%) WERE SENTENCED TO PRISON; 39 ADULTS (21%) WERE GIVEN RETAINED JURISDICTION; AND 50 ADULTS (28%) WERE PLACED ON PROBATION.

B. SUMMARY OF DISPOSITION INFORMATION FOR JUVENILE OFFENDERS

JUVENILE OFFENDERS: DISPOSITION INFORMATION

CHART J2 SHOWS THAT OF THE 94 JUVENILES DISPOSITIONED IN FY20 IN CHILD SEXUAL ABUSE CASES, PROBATION WAS GRANTED IN 82 CASES (87%), AND 12 JUVENILES (13%) WERE COMMITTED TO THE CUSTODY OF THE IDAHO DEPARTMENT OF JUVENILE CORRECTIONS.

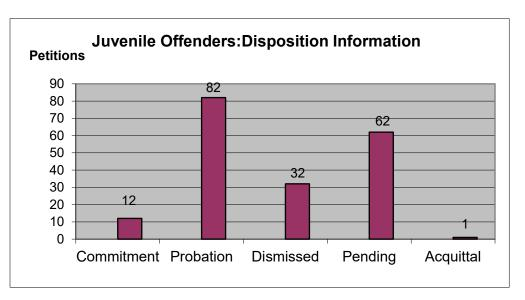


CHART J2: DISPOSITION INFORMATION

IV. DISCHARGED OFFENDERS I.C. § 67-1405(4)

IDAHO CODE § 67-1405(4) PROVIDES:

THE COMMISSION ON PARDONS AND PAROLE SHALL SUBMIT TO THE OFFICE OF THE ATTORNEY GENERAL A REPORT SHOWING THE RELEASE OR DISCHARGE OF ANY INDIVIDUAL CONVICTED OF A CRIME INVOLVING CHILD SEXUAL ABUSE. SUCH REPORT SHALL BE DESIGNED TO MINIMIZE THE PAPERWORK IMPACT UPON THE COMMISSION.

THE COMMISSION OF PARDONS AND PAROLE REPORTED THAT DURING THE 2020 FISCAL YEAR, IT GRANTED PAROLE TO 256 INMATES AND DISCHARGED AN ADDITIONAL 293 INMATES WHO HAD COMPLETED THEIR SENTENCES. THESE INMATES WERE OFFENDERS SERVING SENTENCES FOR COMMITTING CHILD SEXUAL ABUSE CRIMES. (SEE TABLE 4 FOR MORE INFORMATION).

V. STATEWIDE CASE COMPARISON

THE TOTAL NUMBER OF CHILD SEXUAL ABUSE CASES FILED IN FY20 WAS 972 (784 ADULT CASES AND 189 JUVENILE PETITIONS). FOR THE PAST TWELVE FISCAL YEARS, THE TOTAL NUMBER OF CHILD SEXUAL ABUSE CASES FILED EACH YEAR WAS AS FOLLOWS:

TEN-YEAR SUMMARY OF CHILD SEXUAL ABUSE CASES FILED

Fiscal <u>Year</u>	Total <u>Cases</u>
2020	973
2019	696
2018	590
2017	474
2016	459
2015	502
2014	489
2013	419
2012	495
2011	502
2010	514
2009	669

THE TOTAL NUMBER OF CHILD SEXUAL ABUSE CASES FILED FOR EACH COUNTY IN IDAHO BY TYPE OF OFFENDER (ADULT OR JUVENILE) FOLLOWS IN **TABLE 1**.

COUNTY	POPULATION ESTIMATES	FISCAL YEAR 2020					
COUNT	JULY 1, 2019	Adult	JUVENILE	TOTAL			
Ada	481,587	104	25	129			
Adams	4,294	0	8	8			
Bannock	87,808	47	20	67			
Bear Lake	6,125	3	0	3			
Benewah	9,298	1	1	2			
Bingham	46,811	15	5	20			
Blaine	23,021	3	0	3			
Boise	7,831	8	1	9			
Bonner	45,739	51	13	64			
Bonneville	119,062	39	14	53			
Boundary	12,245	2	0	2			
Butte	2,597	3	2	5			
Camas	1,106	0	0	0			
Canyon	229,849	126	17	143			
Caribou	7,155	6	0	6			
Cassia	24,030	23	5	28			
Clark	845	1	0	1			
Clearwater	8,756	21	1	22			
Custer	4,315	0	1	1			
Elmore	27,511	17	11	28			
Franklin	13,876	8	1	9			
Fremont	13,099	1	0	1			
Gem	18,112	14	1	15			
Gooding	15,179	18	3	21			
Idaho	16,667	0	2	2			
Jefferson	29,871	14	3	17			
Jerome	24,412	21	6	27			
Kootenai	165,697	76	7	83			
Latah	40,108	19	0	19			
Lemhi	8,027	2	1	3			
Lewis	3,838	0	0	0			
Lincoln	5,366	1	0	1			
Madison	39,907	7	5	12			
Minidoka	21,039	17	6	23			
Nez Perce	40,408	5	2	7			
Oneida	4,531	0	0	0			
Owyhee	11,823	0	0	0			
Payette	23,951	43	9	52			
Power	7,681	2	5	7			
Shoshone	12,882	4	2	6			
Teton	12,142	4	3	7			
Twin Falls	86,878	57	8	65			
Valley	11,392	0	1	1			
Washington	10,194	1	0	1			
Totals	1,787,065	784	189	973			

TABLE 1: FY20 CASE FILINGS BY COUNTY

FY20 CASES FOR CHILD SEXUAL ABUSE PROSECUTIONS IN THE TEN MOST POPULATED COUNTIES ARE SET FORTH IN **TABLE 2**.

<u> TABLE 2</u>

COUNTY	POPULATION	Adult Cases	JUVENILE CASES	TOTAL CASES
Ada	481,587	104	25	129
Canyon	229,849	126	17	143
Kootenai	165,697	76	7	83
Bonneville	119,062	39	14	53
Bannock	87,808	47	20	67
Twin Falls	86,878	57	8	65
Bingham	46,811	15	5	20
Bonner	45,739	51	13	64
Nez Perce	40,408	5	2	7
Latah	40,108	19	0	19

FY20 CASES IN TEN MOST POPULATED COUNTIES

FY20 CASES FOR CHILD SEXUAL ABUSE PROSECUTIONS IN THE TEN LEAST POPULATED COUNTIES ARE SET FORTH IN **TABLE 3**.

TABLE 3

FY20 CASES IN TEN LEAST POPULATED COUNTIES

COUNTY	POPULATION	Adult Cases	JUVENILE CASES	TOTAL CASES
Clark	852	1	0	1
Camas	1,127	0	0	0
Butte	2,611	3	2	5
Lewis	3,861	0	0	0
Adams	4,250	0	8	0
Custer	4,280	0	1	1
Oneida	4,488	0	0	0
Lincoln	5,360	1	0	1
Bear Lake	6,050	3	0	3
Caribou	7,060	6	0	6

FY20 DISCHARGES OF ADULT CHILD SEXUAL ABUSE OFFENDERS BY COUNTY, STATUTE AND TYPE OF DISCHARGE ARE SET FORTH IN **TABLE 4.**

TABLE 4

	RELATED TO S							
IDOC IDAHO COUNTY	DISCHARGE TYPE	18-1501	18-1506	18-1507A	18-1508	18-1508A	18-1509A	Total
ADA	DISCHARGE	23	12	4	20	9	2	70
	PAROLED	22	12	2	35	8	2	81
	PROBATION	22	3	0	9	5	0	39
ADAMS	DISCHARGE	0	0	0	0	0	0	0
ADAM5	PAROLED	0	0	0	0	0	0	0
	PROBATION	1	0	0	0	1	0	2
BANNOCK	DISCHARGE	10	4	0	4	0	0	18
	PAROLED	4	1	0	1	1	0	7
	PROBATION	9	1	0	1	0	1	12
BEAR LAKE	DISCHARGE	1	0	0	0	0	0	1
	PAROLED	0	0	0	1	0	0	1
	PROBATION	0	0	0	0	0	0	0
BENEWAH	DISCHARGE	1	2	0	0	1	0	4
	PAROLED	0	0	0	1	0	0	1
	PROBATION	1	0	0	0	0	0	1
BINGHAM	DISCHARGE	0	3	1	3	1	0	8
	PAROLED	0	3	0	0	0	0	3
	PROBATION	0	1	0	0	0	0	1
BLAINE	DISCHARGE	0	1	0	0	0	0	1
	PAROLED	0	0	0	1	0	0	1
	PROBATION	0	0	0	0	0	0	0
BOISE	DISCHARGE	0	1	0	0	0	0	1
	PAROLED	0	0	0	0	1	0	1
	PROBATION	0	1	0	0	1	0	2
BONNER	DISCHARGE	10	0	0	1	0	0	11
	PAROLED	4	0	0	1	0	0	5
	PROBATION	5	0	2	1	0	0	8
BONNEVILLE	DISCHARGE	5	2	0	3	0	0	10
	PAROLED	1	6	2	8	1	1	19
	PROBATION	3	3	0	1	2	1	10
BOUNDARY	DISCHARGE	1	0	0	0	0	0	1
	PAROLED	1	1	0	0	0	0	2
	PROBATION	0	1	0	0	1	0	2
BUTTE	DISCHARGE	0	0	0	0	0	0	0
	PAROLED	2	0	0	0	0	0	2
	PROBATION	0	0	0	0	0	0	0
CAMAS	DISCHARGE	0	0	0	0	0	0	0
	PAROLED	0	0	0	0	0	0	0
	PROBATION	0	0	0	0	0	0	0
CANYON	DISCHARGE	21	11	3	6	4	0	45
	PAROLED	14	13	0	12	4	2	45
	PROBATION	15	4	0	5	1	2	27

FY20 DISCHARGES OF ADULT CHILD SEXUAL ABUSE OFFENDERS

	DISCHARGE	18-1501	18-1506	18-1507A	18-1508	18-1508A	18-1509A	Total
COUNTY	TYPE DISCHARGE	2	0	0	1	0	0	3
or all boo	PAROLED	0	0	0	0	0	0	0
	PROBATION	0	0	0	1	0	1	2
CASSIA	DISCHARGE	4	1	0	0	1	0	6
OAGOIA	PAROLED	1	2	1	3	1	0	8
	PROBATION	3	0	0	0	0	0	3
CLARK	DISCHARGE	0	0	0	0	0	0	0
CLARK	PAROLED	0	0	0	0	0	0	0
	PROBATION	0	0	0	0	0	0	0
CLEARWATER	DISCHARGE	1	0	0	1	0	0	2
OLLANWATEN	PAROLED	0	0	0	0	0	0	0
	PROBATION	1	0	0	0	0	0	1
CUSTER	DISCHARGE	-	-		÷		-	-
CUSTER	PAROLED	0	0	0	1	0	0	1
		0	0	0	0	0	0	0
ELMODE	PROBATION	1	0	0	0	0	0	1
ELMORE	DISCHARGE	3	1	0	0	0	0	4
	PAROLED	-	-	0	1	0	0	5
	PROBATION	3	0	0	1	0	0	4
FRANKLIN	DISCHARGE	6	1	0	2	0	0	9
	PAROLED	1	0	0	0	0	0	1
	PROBATION	3	1	0	1	3	0	8
FREMONT	DISCHARGE	2	1	0	0	0	0	3
	PAROLED	0	1	0	2	0	0	3
	PROBATION	1	2	0	0	0	0	3
GEM	DISCHARGE	5	1	0	2	0	0	8
	PAROLED	5	1	0	3	0	0	9
	PROBATION	1	0	0	2	0	0	3
GOODING	DISCHARGE	1	0	0	1	1	0	3
	PAROLED	0	1	0	2	0	0	3
	PROBATION	3	0	0	0	0	0	3
IDAHO	DISCHARGE	1	1	0	1	0	0	3
	PAROLED	0	0	0	0	0	0	0
	PROBATION	1	0	0	0	0	0	1
JEFFERSON	DISCHARGE	2	0	0	0	2	0	4
	PAROLED	0	0	1	1	0	0	2
	PROBATION	1	1	0	0	0	0	2
JEROME	DISCHARGE	1	2	0	1	0	0	4
	PAROLED	0	0	0	1	1	1	3
	PROBATION	1	3	0	0	0	0	4
KOOTENAI	DISCHARGE	19	4	1	2	2	0	28
	PAROLED	10	2	3	6	2	1	24
	PROBATION	20	2	0	0	1	1	24
LATAH	DISCHARGE	1	0	0	1	0	0	2
	PAROLED	0	0	0	0	0	0	0
	PROBATION	2	2	0	0	0	0	4
LEMHI	DISCHARGE	2	0	0	0	0	0	2
	PAROLED	0	0	0	1	0	0	1
	PROBATION	0	0	0	1	0	0	1
LEWIS	DISCHARGE	0	0	0	0	0	0	0
	PAROLED	0	0	0	0	0	0	0
	PROBATION	0	0	0	0	0	0	0

IDOC IDAHO COUNTY	DISCHARGE TYPE	18-1501	18-1506	18-1507A	18-1508	18-1508A	18-1509A	Total
LINCOLN	DISCHARGE	0	0	0	0	0	0	0
	PAROLED	1	0	0	0	0	0	1
	PROBATION	0	0	0	0	0	0	0
MADISON	DISCHARGE	1	0	0	2	0	1	4
WADIƏON	PAROLED	1	1	0	2	0	0	4
	PROBATION	1	0	0	0	0	0	1
MINIDOKA	DISCHARGE	0	1	0	2	0	0	3
	PAROLED	4	1	0	1	0	0	6
	PROBATION	1	0	0	0	0	4	5
NEZ PERCE	DISCHARGE	2	1	0	3	1	0	7
	PAROLED	1	0	0	3	1	0	5
	PROBATION	2	2	0	2	1	0	7
ONEIDA	DISCHARGE	1	0	0	0	0	0	1
	PAROLED	0	0	0	0	0	0	0
	PROBATION	1	0	0	0	0	0	1
OWYHEE	DISCHARGE	1	0	0	1	0	0	2
	PAROLED	0	0	0	1	0	0	1
	PROBATION	1	0	0	0	0	0	1
PAYETTE	DISCHARGE	1	1	0	1	0	0	3
	PAROLED	0	1	0	0	0	0	1
	PROBATION	0	0	1	0	0	0	1
POWER	DISCHARGE	1	1	0	0	1	0	3
	PAROLED	0	0	0	1	0	0	1
	PROBATION	1	0	0	0	0	0	1
SHOSHONE	DISCHARGE	1	0	0	2	0	0	3
	PAROLED	0	0	0	1	0	0	1
	PROBATION	1	0	0	0	0	0	1
TETON	DISCHARGE	0	1	0	0	0	0	1
	PAROLED	0	0	0	0	0	0	0
	PROBATION	0	0	0	0	0	0	0
TWIN FALLS	DISCHARGE	4	0	1	6	1	0	12
	PAROLED	2	1	0	4	1	0	8
	PROBATION	8	0	0	7	1	0	16
VALLEY	DISCHARGE	1	0	0	0	0	0	1
	PAROLED	0	0	0	0	0	0	0
	PROBATION	1	0	0	0	0	0	1
WASHINGTON	DISCHARGE	0	0	0	1	0	0	1
	PAROLED	0	0	0	0	1	0	1
	PROBATION	0	0	0	0	0	0	0